Lecture 4: Integer arithmetic

David Hovemeyer

February 1, 2021

601.229 Computer Systems Fundamentals



◆□▶ ◆□▶ ◆□▶ ◆□▶ □ のQ@

Integer arithmetic

◆□ > ◆□ > ◆ 三 > ◆ 三 > ● ○ < ○

- Integer representations based on fixed-size machine words are finite
- ► I.e., only a finite number of possible values can be represented
 - For word with w bits, can represent 2^w possible values
- So, we should expect some (potentially) strange results when doing arithmetic using machine words
- These strange results can lead to surprising program behavior, including security vulnerabilities

Addition of unsigned values

- Same idea as what you learned in grade school
 - Start with least significant digit
 - As needed, carry excess into next-most-significant digit

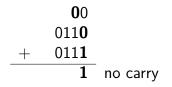
▲□▶ ▲□▶ ▲□▶ ▲□▶ ▲□ ● ● ●

Example: 0110 + 0111

0 0110 + 0111

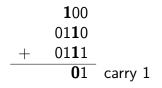


Example: 0110 + 0111



▲□▶ ▲□▶ ▲目▶ ▲目▶ 目 のへで

Example: 0110 + 0111



Example: 0110 + 0111

 $\begin{array}{r} 1000 \\ 0110 \\ + 0111 \\ \hline 101 \end{array} \text{ carry 1}$

◆□ ▶ ◆□ ▶ ◆臣 ▶ ◆臣 ▶ ○臣 ○ のへ⊙

Example: 0110 + 0111

 $\begin{array}{c} & \mathbf{0}1000 \\ & \mathbf{0}110 \\ + & \mathbf{0}111 \\ \hline & \mathbf{1}101 \end{array} \text{ no carry} \end{array}$

Example: 0110 + 0111

◆□▶ ◆□▶ ◆三▶ ◆三▶ 三三 のへぐ

- If the sum of w-bit (unsigned) integer values is too large to represent using a w-bit word, overflow occurs
- Effective sum of w bit integers a and b is

 $(a+b) \mod 2^w$

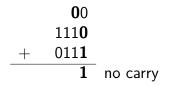
◆□▶ ◆□▶ ◆三▶ ◆三▶ 三三 のへぐ

Example: 1110 + 0111

 $egin{array}{c} 0 \\ 1110 \\ + 0111 \end{array}$



Example: 1110 + 0111



◆□▶ ◆□▶ ◆ □▶ ◆ □▶ ● □ ● ● ●

Example: 1110 + 0111

 $\begin{array}{c} 100 \\ 1110 \\ + 0111 \\ \hline 01 \\ \hline 01 \\ \ \text{carry 1} \end{array}$

◆□▶ ◆□▶ ◆ □▶ ◆ □▶ ● □ ● ● ●

Example: 1110 + 0111

 $\begin{array}{r} 1100 \\ 1110 \\ + 0111 \\ \hline 101 \end{array} \text{ carry 1}$

◆□▶ ◆□▶ ◆ □▶ ◆ □▶ ● □ ● ● ●

Example: 1110 + 0111

 $\begin{array}{r} 11100 \\ 1110 \\ + 0111 \\ \hline 0101 \text{ carry 1} \end{array}$

◆□▶ ◆□▶ ◆目▶ ◆目▶ 目 のへぐ

Example: 1110 + 0111

$\begin{array}{r} 11100 \\ 1110 \\ + 0111 \\ \hline 10101 \end{array}$

True sum is 10101 (21), effective sum is 101 (5) (note 21 mod 16 = 5)

◆□▶ ◆□▶ ◆三▶ ◆三▶ ○○ ●

Clicker quiz omitted from public slides



Useful property of two's complement: addition is carried out *exactly the same way* for signed values as for unsigned values

Example: 0101 (5) + 1110 (-2)

0101 + 1110

シックシード エード・エー・ ヘッ・

Example: 0101(5) + 1110(-2)

$\begin{array}{r} 0101 \\ + 1110 \\ \hline 10011 \end{array}$

▲□▶ ▲□▶ ▲□▶ ▲□▶ ▲□ ● ● ●

After truncating (discarding high bit of sum), effective sum is 0011 (3)

What happens when sum of signed w-bit values can't be represented?

- ▶ If sum exceeds $2^{w-1} 1$, it becomes negative (overflow)
- ▶ If sum is less than -2^{w-1} , it becomes positive (negative overflow)

Example: 0100(4) + 0101(5)

0100 + 0101



Example: 0100(4) + 0101(5)

0100 + 0101 1001

Result is -7(-8+1)

◆□▶ ◆□▶ ◆目▶ ◆目▶ ▲□▶ ◆□◆

Signed addition example (negative overflow)

Example: 1100 (-4) + 1011 (-5)

1100 + 1011



Example: 1100 (-4) + 1011 (-5)

$\begin{array}{r} 1100 \\ + 1011 \\ 10111 \end{array}$

▲□▶ ▲□▶ ▲□▶ ▲□▶ ▲□ ● ● ●

Result (after truncating) is 7

Clicker quiz omitted from public slides



▶ Negation: if x is a two-complement integer value, -x can be computed by inverting bits of x, then adding 1

- ▶ Negation: if x is a two-complement integer value, -x can be computed by inverting bits of x, then adding 1
 - ► Why?

- ▶ Negation: if x is a two-complement integer value, -x can be computed by inverting bits of x, then adding 1
 - ► Why?
 - Inverting all bits is equivalent to subtracting from a bitstring consisting of all 1 bits

▲ロ ▶ ▲周 ▶ ▲ 国 ▶ ▲ 国 ▶ ● の Q @

- ▶ Negation: if x is a two-complement integer value, -x can be computed by inverting bits of x, then adding 1
 - ► Why?
 - Inverting all bits is equivalent to subtracting from a bitstring consisting of all 1 bits

▲ロ ▶ ▲周 ▶ ▲ 国 ▶ ▲ 国 ▶ ● の Q @

► A bitstring of all 1 bits has the value -1

- ▶ Negation: if x is a two-complement integer value, -x can be computed by inverting bits of x, then adding 1
 - ► Why?
 - Inverting all bits is equivalent to subtracting from a bitstring consisting of all 1 bits

▲ロ ▶ ▲周 ▶ ▲ 国 ▶ ▲ 国 ▶ ● の Q @

- ► A bitstring of all 1 bits has the value -1
- So, inverting the bits of x and adding 1 effectively means

$$-1 - x + 1 = 0 - x = -x$$

- ▶ Negation: if x is a two-complement integer value, -x can be computed by inverting bits of x, then adding 1
 - ► Why?
 - Inverting all bits is equivalent to subtracting from a bitstring consisting of all 1 bits
 - ► A bitstring of all 1 bits has the value -1
 - So, inverting the bits of x and adding 1 effectively means -1 x + 1 = 0 x = -x
- Subtraction:

$$a-b=a+-b$$

I.e., to compute a - b, compute -b, then add -b to a

Clicker quiz omitted from public slides



Integer arithmetic in C

◆□ > ◆□ > ◆ 三 > ◆ 三 > ● ○ < ○

- C data types are "close to" the machine data types
- Understanding machine-level data representation will help you understand C
- But, there are traps for the unwary!
 - Certain operations in C are *undefined behavior*
 - Program could do anything (bad)
 - Compiler can (and often does) that undefined behavior will never occur, leading to surprising "optimizations"
 - Certain operations in C are implementation defined
 - The compiler will document what the code will do, but it can vary within a range of allowed behaviors

- Shifts move the bits in a value some number of positions left or right
- Bits shifted out are discarded
- ▶ Bits shifted in could be 0 or 1 depending on operand type
- Can be used to multiply or divide a value by a power of 2
 - Left shift by 1 bit: multiply by 2
 - Right shift by 1 bit: divide by 2
- Typically faster than actual CPU integer multiply and divide instructions

▲ロ ▶ ▲周 ▶ ▲ 国 ▶ ▲ 国 ▶ ● の Q @

Given declaration uint16_t x = 0x0FFF;

Expression	Dec	Hex	Binary
x	4095	0FFF	000011111111111
x << 1	8190	1FFE	0001111111111110
x << 5	65504	FFE0	1111111111100000
x >> 1	2047	07FF	0000011111111111
x >> 5	127	007F	0000000001111111

Example signed shifts

Given declarations:

int16_t x = 0x0FFF; int16_t y = 0x8000;

Expression	Dec^1	Hex	Binary
x	4095	0FFF	000011111111111
x << 1	8190	1FFE	0001111111111110
x << 5	undefined		
x >> 1	2047	07FF	0000011111111111
x >> 5	127	007F	000000001111111
У	-32768	8000	10000000000000000
y >> 1	implementation-defined		

Left shifts into or past the sign bit are undefined

- Assuming 32-bit int values, 0x40000000 << 1 is undefined</p>
- Undefined behavior means *anything* could happen when the program attempts to perform this computation
- Right shifts could either replicate the sign bit ("arithmetic" shift) or shift in 0 bits ("logical" shift)
 - Assuming 32 bit int values, 0x80000000 >> 1 could yield either 0xC0000000 or 0x40000000

▲□▶ ▲□▶ ▲□▶ ▲□▶ ▲□ ● ● ●

This is implementation-defined behavior

What happens when integer values are converted to a different-sized representation:

▲ロ ▶ ▲周 ▶ ▲ 国 ▶ ▲ 国 ▶ ● の Q @

- Unsigned small to large, 0 bits added (value preserved)
- Signed small to large, sign bit duplicated (value preserved)
- Unsigned large to small, truncation (value could change)
- Signed large to small, truncation (value could change)

When signed and unsigned values are used in an expression (a) the signed value is converted to unsigned (by reinterpreting its bits as an unsigned value), (b) the result is unsigned

This can lead to surprising results!

Overflow for unsigned integer types is defined in terms of wrapping:

unsigned x = UINT_MAX; unsigned x = 0; x++; x--; printf("%u\n", x); printf("%u\n", x);

This code is guaranteed to print "0"

```
This code is guaranteed to print the value of UINT_MAX
```

▲□▶ ▲□▶ ▲□▶ ▲□▶ ▲□ ● ● ●

Overflow for signed integer types is undefined!

That's really bad!

